
WELCOME to Wild Horse Lodge

15 Cozy Cabin Ln Mouth of Wilson, VA



MEET YOUR hos



- (336)649-6179
- highlandhideaways.reservation@gmail.com
- 15 Cozy Cabin Ln Mouth of Wilson, VA 24363


Hello, we're Josh and Noelle. We're based in Raleigh, NC, but you may find us at Highland Hideaways more often than not. I work as a Network Engineer, while Noelle is a Cardiac Sonographer.

In 2021, we purchased Rumple's Retreat and have been working tirelessly to expand Highland Hideaways ever since. We both love to tinker, which led to the creation of an arcade in early 2022. We renovated, built, or upgraded all of the games in the arcade and continued to expand our business by adding a theater in mid-2022.

Our passion for building and renovating led us to purchase and renovate Wild Horse Lodge in early 2023. We're thrilled to see how far we've come and are excited to see where our journey takes us next.

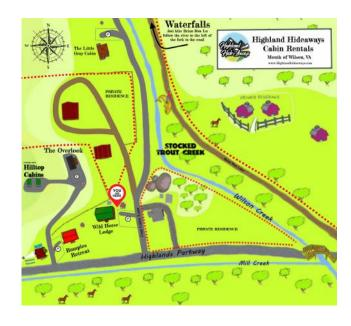
Enjoy your stay





Nestled between Rumples Retreat cabin and Wilson Creek, this 2 story cabin features a country home interior, recently renovated with the old charm left intact. Sit out by the fire and enjoy the clean mountain air while relaxing on the front porch or come inside and enjoy a family meal in the spacious country kitchen. This rental provides plenty of room for guests. Located next next to Rumple's Retreat you can book both cabins for larger groups. This rental is conveniently located to take full advantage of all the opportunities that the Grayson Highlands provide. Biking, hiking, fishing, and sightseeing are all within short reach.

Wild Horse Lodge wasn't always what it is today, built in 1947 this house has gone through many changes in the past 75+ years. Originally owned by Blanche Davis, when she passed in 2004 Pat and Reece Sage purchased it and began renting it as "Aunt Blanches House". It was sold again in 2022 and completely renovated to look like a rustic log cabin. Highland Hideaways has been a passion project for us. The arcade, the outdoor theater, and cabins have been something we've dreamed of building for years, and we're happy to share it with everyone.





CHECK IN TIME 3:00 PM

Cabin Access:

Enter the entry code on the keypad on the front door.

Key Code: 314159

- To lock to door or retry entry code if entered incorrectly, lift the handle upwards.
- If you have any issues with the front door you can access the back door with the key in the lockbox on the back porch.

Lock Box Code: 4736

When you arrive:

- Please park between in the driveway.
- The cabin is smart controlled so when you get there you can tell Alexa: "Alexa, I'm checking in." and she will take the cabin off of away mode.



HOUSE

Landline Cabin Phone # is 276-600-1136, 911 is active for emergencies.

The cabin is optionally smart home controlled for your convenience if you want to turn on/off a light ask Alexa to turn on/off any of the following:

- Living Room Light
- Porch Light
- Pool Table Light
- Downstairs Bedroom Light
- kitchen Lights
- Bathroom Light
- Stars Light
- Upstairs Bedroom (1,2,3) Light

If you want to turn off everything say "Alexa, turn off all the lights."

Entertainment

● The Smart Tv in the living room and the bedroom are both set up to use amazon prime and Netflix.

Game Systems-

Set the TV input to Game Console

Use the Selector next to the Playstation to change between consoles.

Nintendo 64: has a full library of games, turn it on and select a game from the list. (Do not remove the red cartridge)

PlayStation 2: Power it on and select a game from the list to play. **GameCube:** Power it on and select a game from the list to play.

Xbox One: Select a game or insert a disk.

- Paper towels, and Small/Large Trash Bags are under the sink.
- Toilet paper is next to the toilet, more in the laundry room.
- Shampoo and conditioner are in a dispenser in the shower.

Temperature Control:

● The thermostat on the wall controls the temperature in the house. Spin the bezel to make adjustments or ask Alexa to change the temperature.

Arcade:

- Arcade Code is 4736
- To turn on the arcade press the Blue arcade button by the light switch on the wall

Private Drive-in Instructions:

- Back into the area behind the arcade, or sit on the bench.
- Press the Green button on the projector enclosure (Side facing the hill) until you hear the fans turn on and sit back and enjoy the show. (To stop the movie at any time, press the stop button, you cannot pause the movie.
- Tune into 89.9FM on your car or use the sound system in the arcade. Set it to Radio and tune into 89.9FM
- The theater will turn off automatically once the movie is over.

01

No Smoking

02

Do not take supplies from the laundry room without first contacting the host

03

No parties or events allowed

04

Respect the neighbors, keep outdoor noise to a minimum after 9PM

HOUSE



THINGS TO DO

Enjoy the places

OUTDOOR THEATER

On-site behind the Arcade

The drive in theater plays a new movie every night. Its as easy as pressing a button

TROUT FISHING

On-site

Wilson Creek is stocked with trout and open to fishing year round

ARCADE

On-site beside Rumple's Retreat

The arcade is open to all guests at Highland Hideaways, the door code is 4736

STATE PARK

829 Grayson Highland Ln, Mouth of Wilson, VA 24363

Grayson Highlands is open year round to hikers and explorers







Best RESTAURANTS

CORNER MARKET

4008 Troutdale Hwy, Mouth of Wilson, VA 24363

Turn left and drive 4 miles until you hit the crossroads, it will be on your left.

Hours: Monday-Saturday 8am-6PM

GRAYSON HIGHLANDS GENERAL STORE

4249 Highlands Pkwy, Mouth of Wilson, VA 24363

Turn left and drive 1/2 miles and it will be on your right.

Hours: Monday - Sunday 10am-7pm





CHECK OUT TIME 11:00 AM

Help out our cleaners, please take the time to clean up as best you can.

Checkout should take about 5min:

- Take the sheets and comforter from any bed that has been used (leave the decorative pillows) and put them in the hamper in the hallway or bedroom.
- Take all trash bags and place them in the trash can by the road.
- If you used any dishes, place them in the dishwasher in the laundry room, and start it. There are detergent pods sitting on top.

When you are ready to leave follow these instructions:

- ■Tell Alexa "Alexa, I'm checking out" and she should play a goodbye message. The thermostat will automatically reset to away mode, and most of the lights will turn off.
- Make sure the back door is locked.
- Lift the handle to lock the front door as you exit, make sure the back door is also locked.



If you get a chance, leave a note in our guestbook with your favorite thing to do in the area

2

If you can leave us 5 stars on AirBnB or VRBO it really helps us out!



GET IN TOUCH WITH THE PROPERTY MANAGER





Thank you for staying



15 Cozy Cabin Ln Mouth Of Wilson, VA